

Election Day Survey

Austrian Parliamentary Election 2017

Martina Zandonella & Flooh Perlot October 15, 2017

Methodology

Project consortium commissioned by Austrian Broadcasting Company (ORF)

- → SORA Institute for Social Research and Consulting: <u>www.sora.at</u>
- → ISA Institut für Strategieanalysen: <u>www.strategieanalysen.at</u>

Survey

- \rightarrow **Population**: eligible voters
- → **Sampling procedure**: stratified random sampling
- \rightarrow **Survey method**: Telephone interviews (CATI), carried out by IPR
- \rightarrow Survey period: 11. 15. October 2017

Data

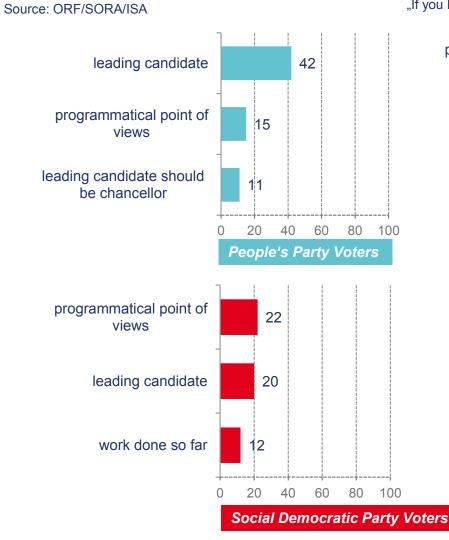
- \rightarrow **Sample**: n=1.219 respondents, n=1.007 declared voters
- → **Weighting**: (representative for eligible voters): sex, age, formal education, occupational status, election night forecast from 18:20
- \rightarrow Confidence interval:

for n=1.219 (all respondents) max. +/- 2,8%

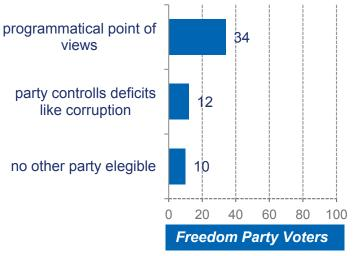
for n=1.007 (voters) max. +/- 3,1%

Subgroups have broader confidence intervals, dependent on their group size.

Top 3 voting motives



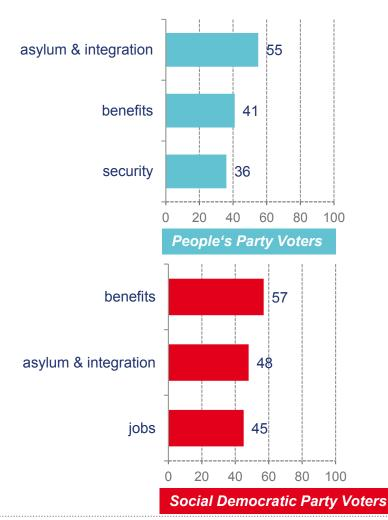
"If you had to choose a main motive for your voting choice, what would it be?"

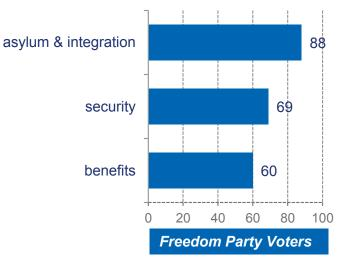


Top 3 topics in the election campaign

Source: ORF/SORA/ISA

"How frequently have you discussed the following issues during the election campaign? Percentage of the respective party voters: "very frequently discussed".



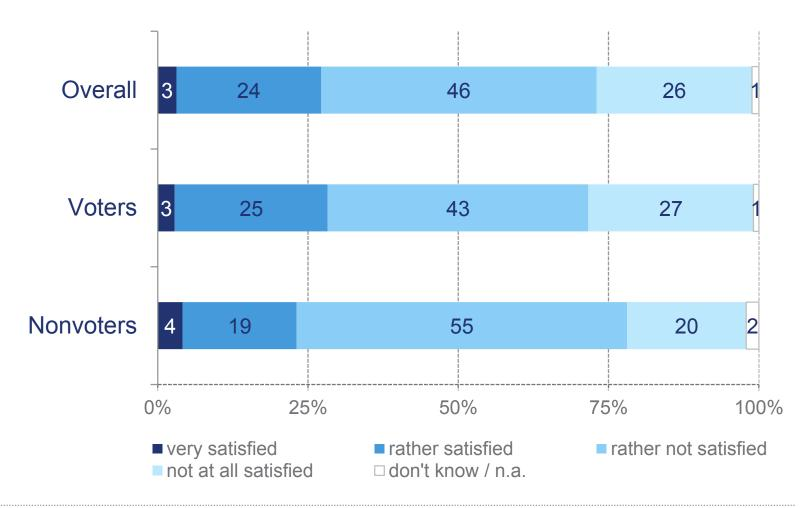


SORA Institute for Social Research and Consulting

Dissatisfaction with the federal government

Source: ORF/SORA/ISA

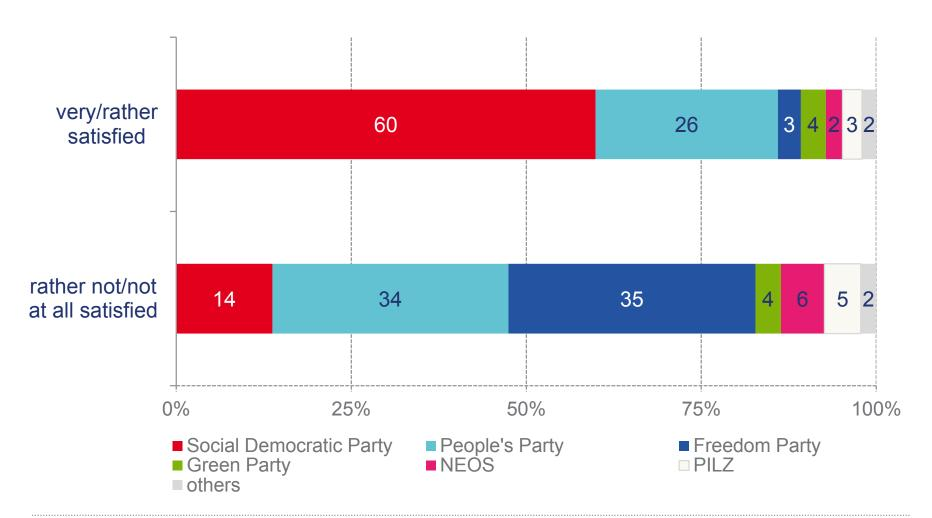
"Thinking about the past four years: How satisfied are you with the work of the federal government?"



Vote choice by those dis/satisfied with the government

Source: ORF/SORA/ISA

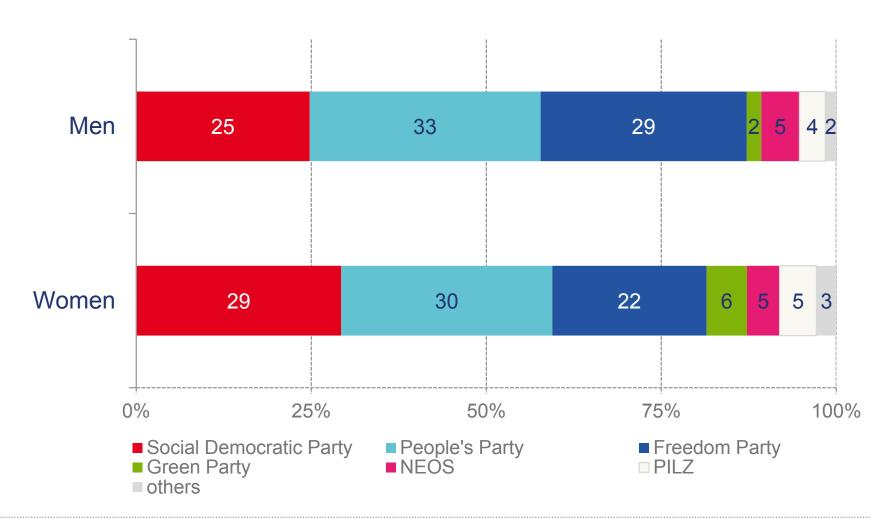
Percent of declared voters.



How men and women voted

Source: ORF/SORA/ISA

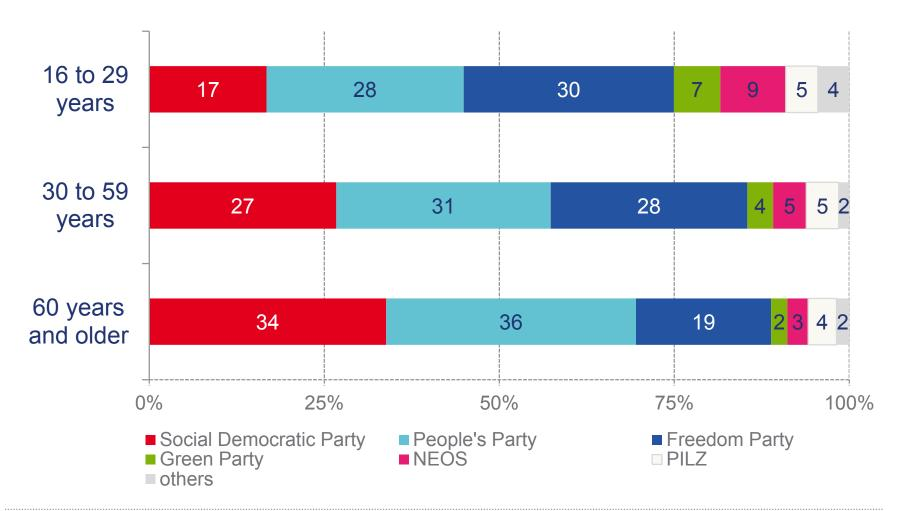
Percent of declared voters.



How different age groups voted

Source: ORF/SORA/ISA

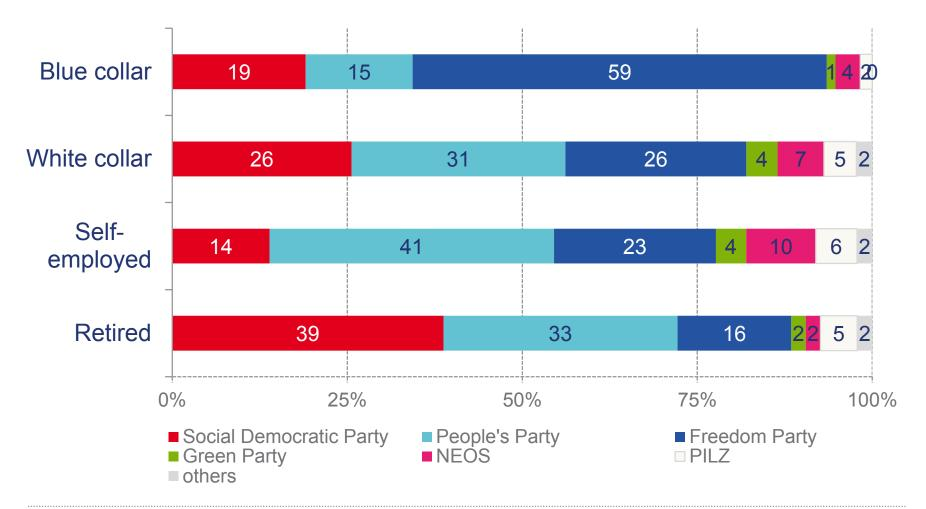
Percent of declared voters.



How different socio-economic groups voted

Source: ORF/SORA/ISA

Percent of declared voters.

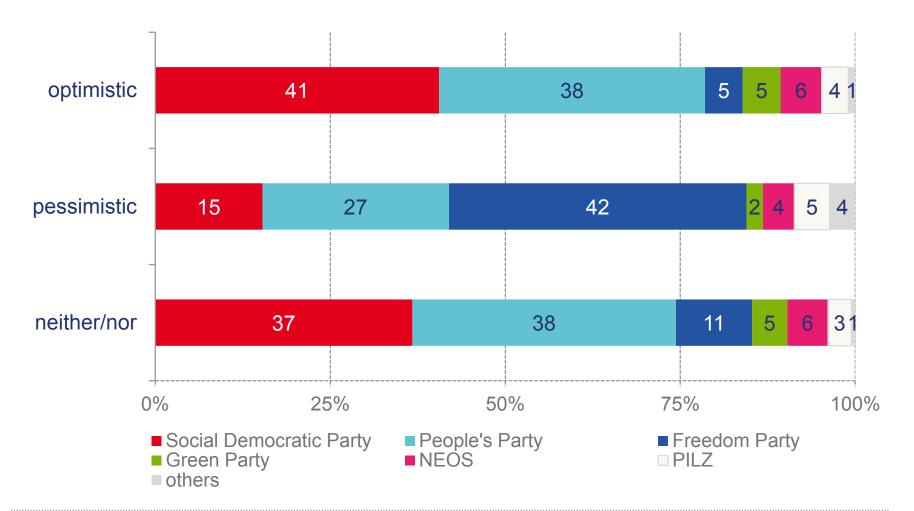


ISA Institut für Strategieanalysen

Vote choice of respondents optimistic vs. pessimistic for the future

Source: ORF/SORA/ISA

Percent of declared voters.



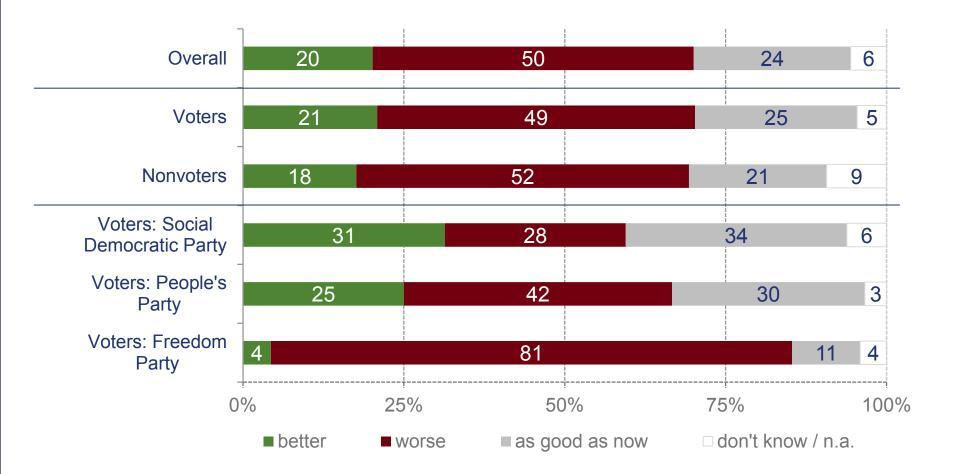
SORA Institute for Social Research and Consulting

ISA Institut für Strategieanalysen

Optimism vs. pessimism for the future

Source: ORF/SORA/ISA

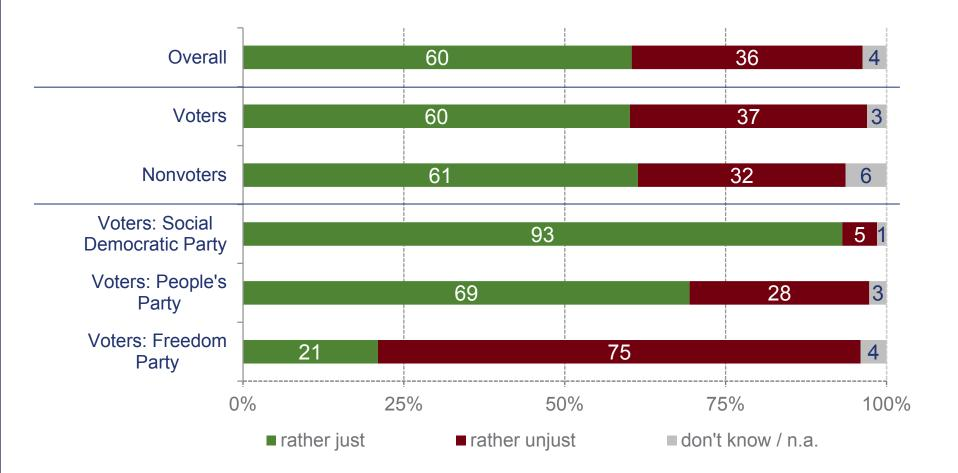
"Thinking about the future: Will the lives of today's younger generations in Austria be better, worse or as good as today?"



Austria is a just vs. unjust country

Source: ORF/SORA/ISA

"Much has been said about justice and fairness during the election campaign. Overall: Do you think Austria is a rather just or rather unjust country?"

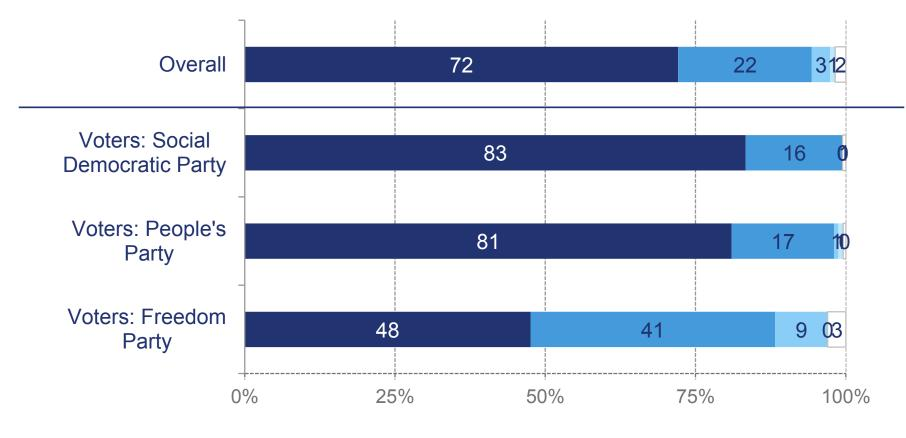


ISA Institut für Strategieanalysen

Support for democracy

Source: ORF/SORA/ISA

Agreement with the statement "Democracy may have its problems but it is better than any other form of government".

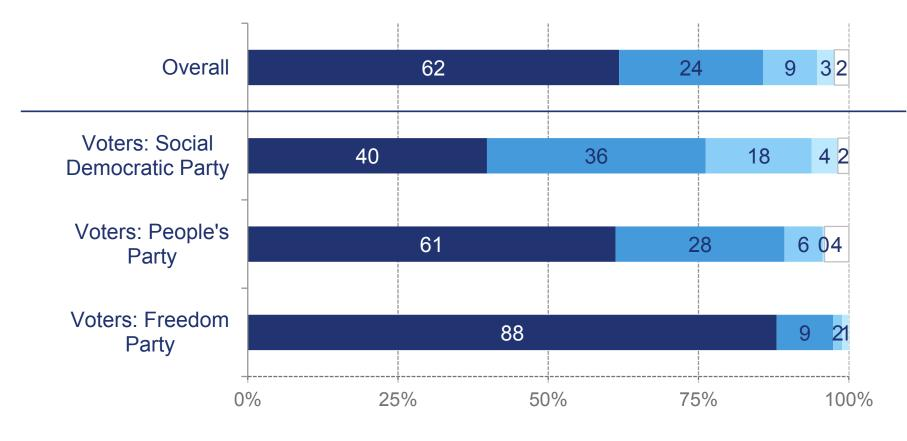


■ agree strongly ■ agree fairly ■ agree a little ■ do not agree □ don't know / n.a.

Pursue national interests in the EU

Source: ORF/SORA/ISA

Agreement with the statement "Austria should pursue it's national interest in the EU much stronger".

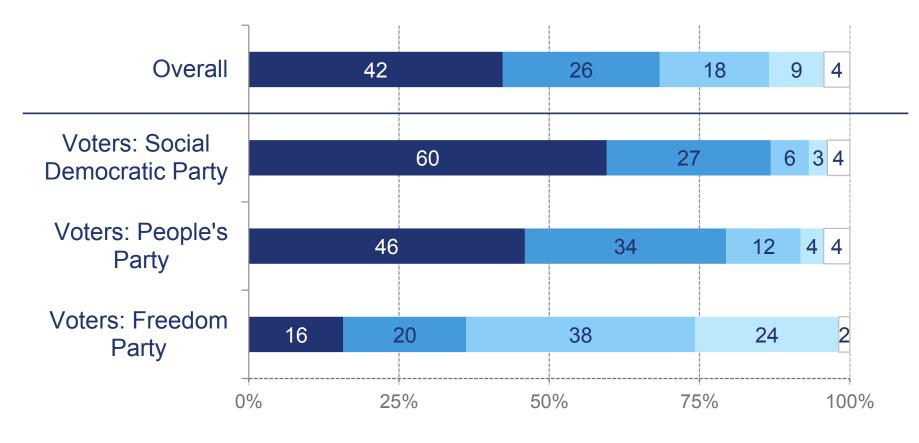


■ agree strongly ■ agree fairly ■ agree a little ■ do not agree □ don't know / n.a.

EU-membership good for Austria

Source: ORF/SORA/ISA

Agreement with the statement "There are more benefits than drawbacks for Austria being a member of the EU".



■ agree strongly ■ agree fairly ■ agree a little ■ do not agree □ don't know / n.a.